
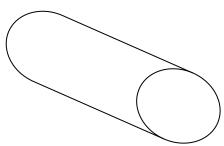
Tally and Tot-up 9



Could you make a model of our sett? You might like to ask an adult to help you. (Take great care when you are cutting with scissors!)

First make a cylinder out of paper, like the one at the right. This is going to be your tunnel. It will fit into one side of the chamber. Stick down the edges to make your cylinder.

Secondly, cut out the net of a cube. (See next page.) Cut a circle in one side to fit the tunnel cylinder at an angle. Put one end of the cylinder into the cube.



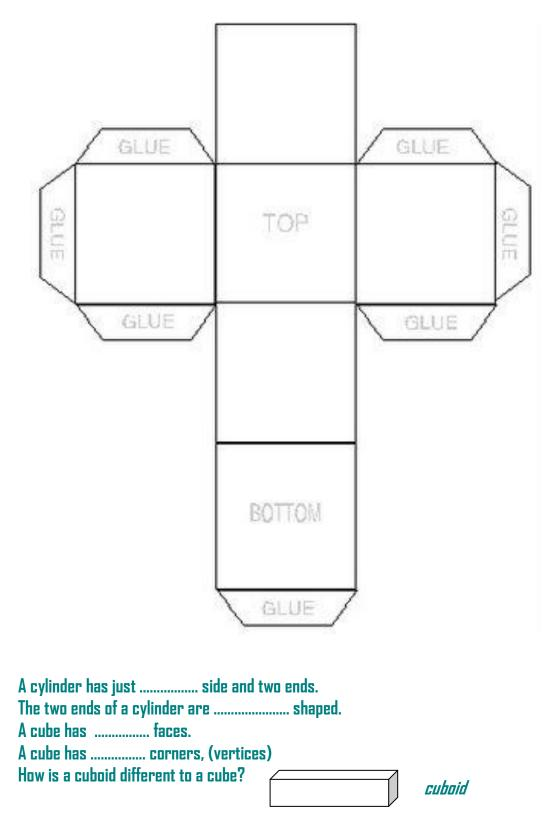
Once you have made your chamber, you might like to colour it, to make it look like a real sett. (You could scan it into your computer and colour it or put in pictures.)

You might like to leave the top open and put in some hay.

Perhaps you could make a plasticene badger or two, to live in your sett.

a, to live in

Look at the next page to learn more.



© Durham County Badger Group 2009