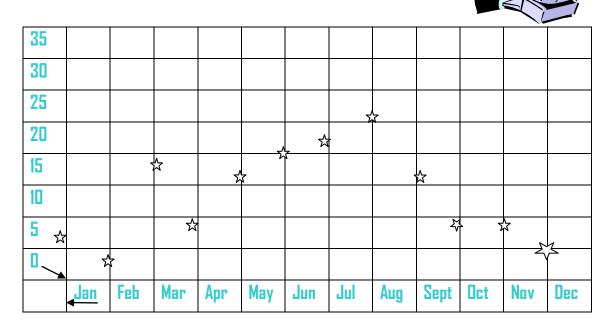
Digit the Badger 3



Have a go at some of the puzzles that digit has set for you below.

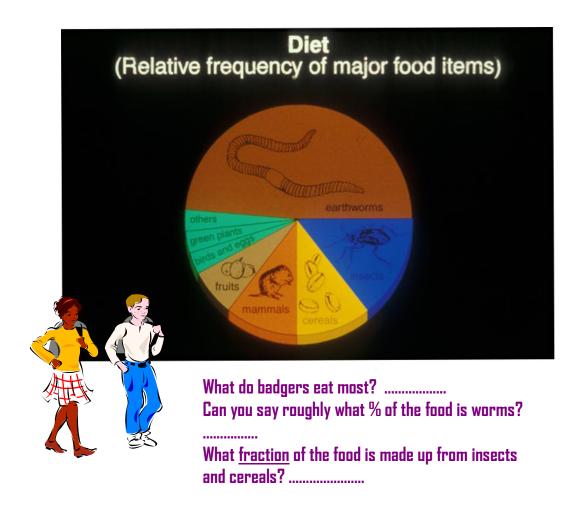
Can you prove that you are as bright as a badger?






For how many months was the average temperature below 10 degrees?
What was the difference in temperature between June and August?
What was the range of temperatures over the year?
Looking at the trend of the graph, does any month surprise you?

Have a look at the pie chart below. (Why do you think it's called a *pie* chart?) Can you answer the questions about what badgers eat?





Farmer Jones is planning what to do with his fields next year. You can see his farm plan below. It shows the farmhouse and the location of the badger sett.



Can you answer the puzzle questions below?

what traction of the farm is set	aside for pasture?
What fraction is cereals?	
What fraction of the farm does t	the pand cover?
The Badger Group thinks that the that is?	e sett is in exactly the right place. Why do you think
Look at the layout of the fields b	elow:
Write the number of the field beside the name of each shape: Diamond Pentagon Trapezium Equilateral Triangle Parallelogram Rectangle Scalene Triangle Square Isosceles Triangle	
	5 6 7
© Durham County Badger Group 2009	